School Performance Grade Redesign

Advisory Group Meeting November 7, 2022



Welcome and Overview

Agenda Overview

- Work-to-date and October meeting overview
- SPG Potential Model Components
- Advisory Group survey data review and share out
- Small group discussion
- Whole group share out
- Next steps

School Performance Grade Redesign Timeline

Feedback Sessions),

New Measures Identified

January '23

Policy Recommendations Shared with General Assembly

September '21 - August '22

Operation Polaris - Testing &

Accountability Committee Formed,

Research on Multiple Measures

DESIGN

September '22 - November '22

Advisory Group Convenes Monthly,

Stakeholder Engagement (Survey +

IMPLEMENTATION

'23-'24 School Year

New Measures Potentially Piloted

Data Collection Processes Refined

RESEARCH

December '22 - January '23

New Measures Examined by Content Experts, Advisory Group Considers New Criteria for School Performance Grades



Ways to Categorize Indicators

Separate Models by Grade Band

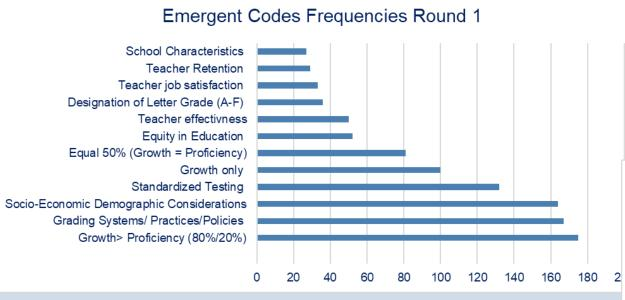
- Elementary
- Middle
- High

SPG Choice Model Concept

- Required Indicators
- Optional Indicators



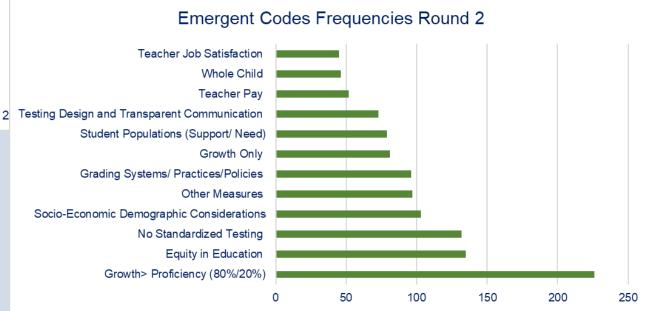
Qualitative Survey Update



Total Responses Coded (N=4,515)

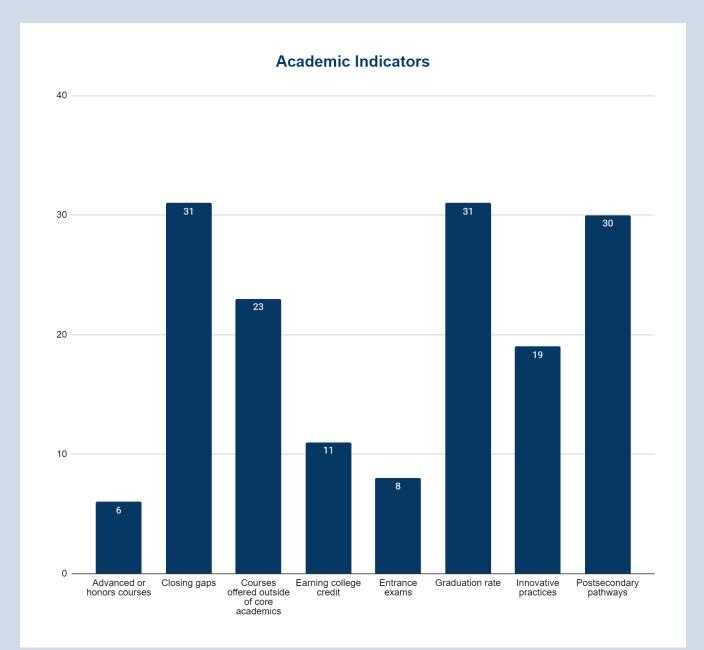
Round 1: n=1,983

• Round 2: n=2,532



Advisory Group Indicator Survey Results

- Contains results from advisory group members (not NCDPI staff), based upon conversations with peers.
- Results categorized by academic and non-academic indicators.
- Reverse coded to calculate overall scores from individual rankings.



In addition to student test scores, which of the **four** academic indicators most critical to measure school quality?

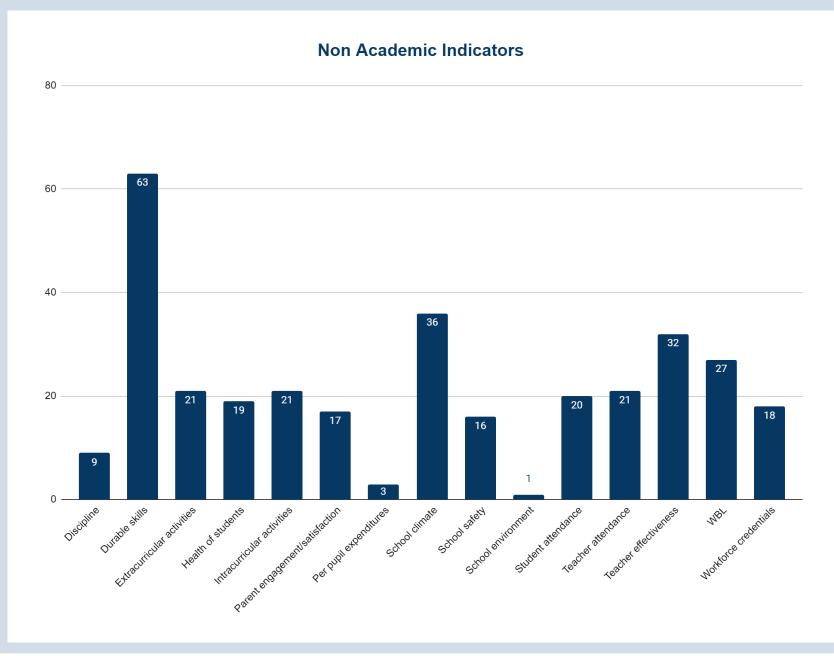
- Closing gaps
- 2. Graduation rate
- 3. Postsecondary pathways

4. Courses offered outside of the core

In addition to student test scores, which of the <u>six</u> non-academic indicators are most critical to measure school quality?

- 1. Durable skills
- 2. School climate
- 3. Teacher effectiveness

- 4. Work-based learning
- 5. (tied) Extra-curricular activities; intra-curricular activities; teacher attendance

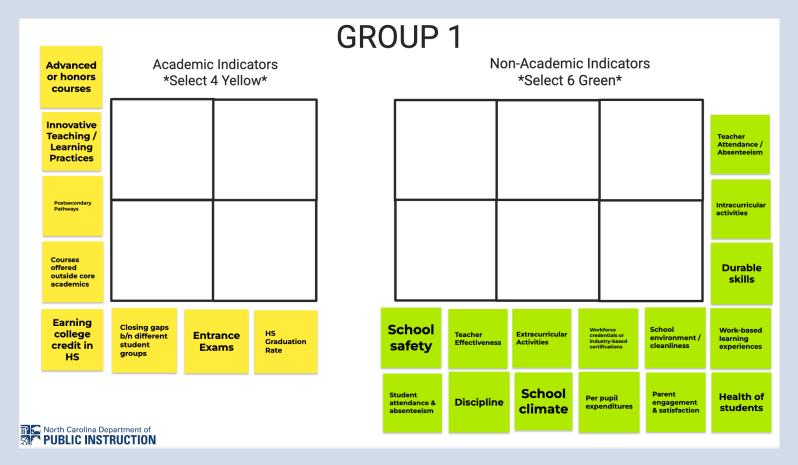








Small Group Discussions + Process



Data Discussion

5 Minutes

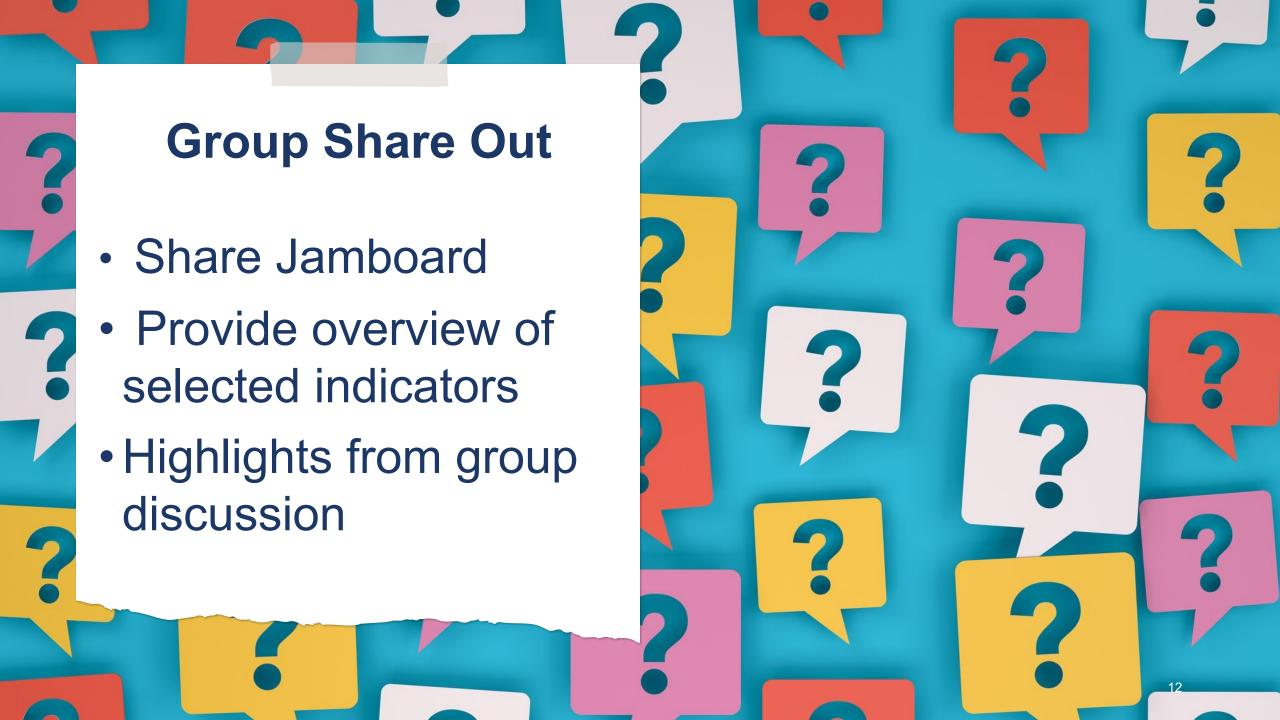


Indicators Selected
40 Minutes



Grade Span Indicators

5 Minutes



Next Steps

- Review small group recommendations for similarities and differences.
- Cull the "long list" to a "short list" based upon feedback.
- Review indicators to determine measurements for validity and reliability.
- Continued stakeholder engagement focusing on indepth review of "short list" of indicators.
- Provide findings on December 12, 2022 Advisory Group meeting.

