The CSADM Phase II Final Verification-Initial ADM submissions are required of all:

- current charter schools with 2017-18 school attendance,
- new charter schools approved by the State Board of Education to open July 1, 2018, and
- The University of North Carolina (UNC) laboratory schools scheduled to open July 1, 2018.

CSADM Phase II Final Verification-Initial ADM requires <u>all</u> charter / UNC Laboratory schools to identify with a scenario listed below, which will determine if the school shall be required to provide a breakdown of where their students are coming from.

Questions should be addressed angela.harrison@dpi.nc.gov .

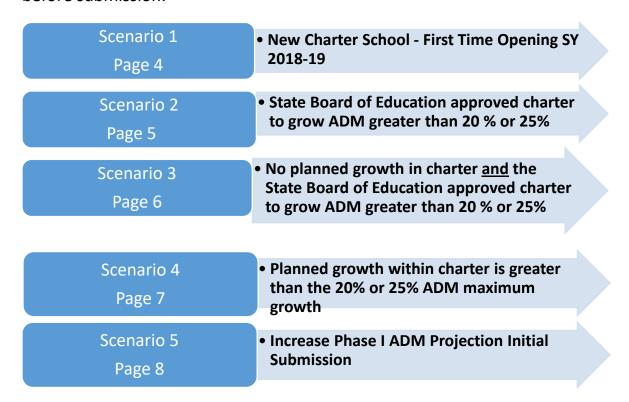
Charter School ADM Projection System – CSADM

Preliminary Phase II Review / Preparations

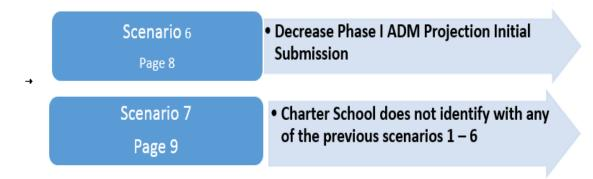
Overview

The ADM entered in Phase II will determine if the charter school is required to submit a student breakdown before submission.

If a charter school or UNC laboratory school identifies with one of the following scenarios; a student breakdown is required before submission.



If a charter school or UNC laboratory school identifies with one of the following scenarios; a student breakdown is <u>NOT</u> required before submission.

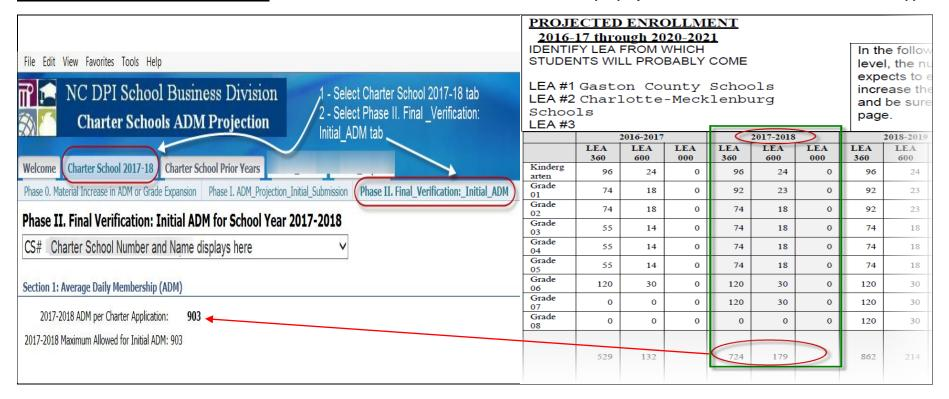


Scenario 1: New Charter School - First Time Opening SY 2018-19**

CSADM obtains the projected enrollment information from the charter school application (see example below)

Example - Screen shot view of CSADM

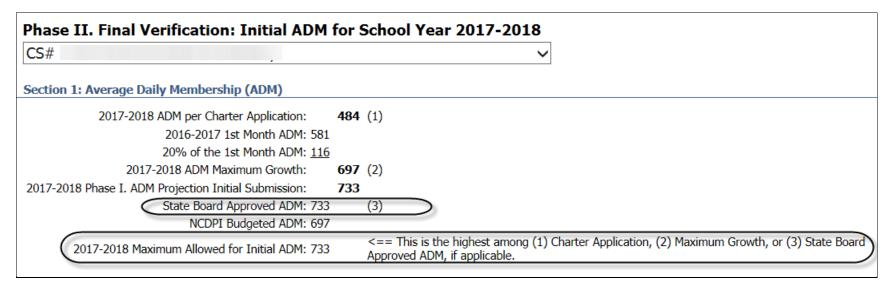
Sample projected enrollment matrix in charter school application



^{**} the CSADM Phase 0 and Phase I tabs are not applicable for new charters and UNC Lab schools opening 1st time

Scenario 2: The State Board of Education approved the charter to grow ADM greater Than 20% or 25%

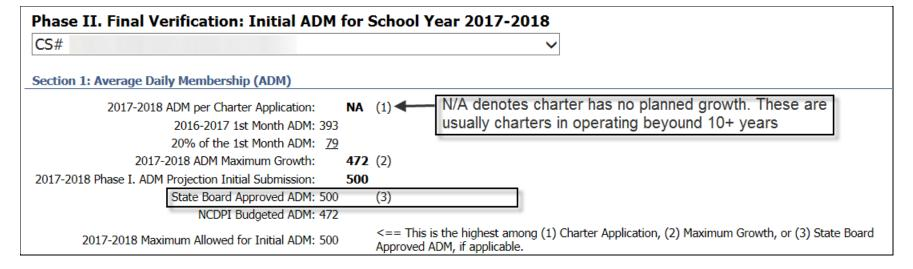
Example - CSADM screen shot



Scenario 3:

No planned growth in the charter <u>and</u> the State Board of Education approved charter to grow ADM greater Than 20% or 25%

Example - CSADM screen shot



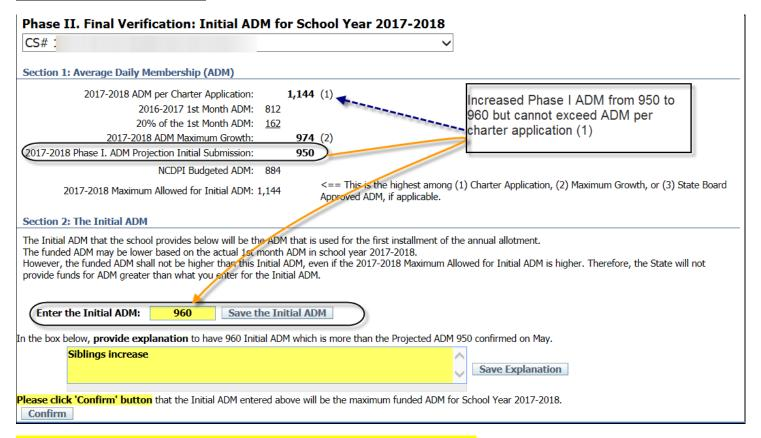
Scenario 4: Planned growth within the charter(1) is greater than the 20% or 25% ADM maximum growth(2)

Example - CSADM screen shot

Phase II. Final Verification: Initial ADM for School Year 2017-2018					
CS#	∨				
Section 1: Average Daily Membership (ADM)					
2017-2018 ADM per Charter Application: 736	(1)				
2016-2017 1st Month ADM: 409					
20% of the 1st Month ADM: 82					
2017-2018 ADM Maximum Growth: 491	(2)				
2017-2018 Phase I. ADM Projection Initial Submission: 560					
NCDPI Budgeted ADM: 491					
	<== This is the highest among (1) Charter Application, (2) Maximum Growth, or (3) State Board Approved ADM, if applicable.				

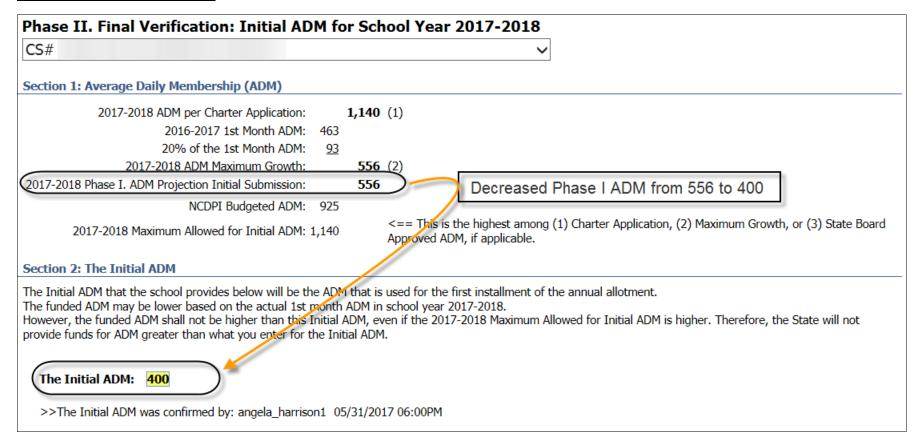
Scenario 5: Increase Phase I ADM Projection Initial Submission

Example CSADM screen shot



Scenario 6: Decrease Phase I ADM Projection Initial Submission

Example - CSADM screen shot



CSADM will not require a student breakdown - just submit - you have successfully completed Phase II.

Scenario 7: Charter School does not identify with any of the previous scenarios 1 - 6.

CSADM will not require a student breakdown – just submit – you have successfully completed Phase II.

Section I. Prepare documents for student breakdown

Breakdown student counts as follows:

- A. Returning students the total number of students who were enrolled in the charter school for the current school year and will return to the charter school for the next school year
- B. Future students the total number of students <u>not</u> included as returning students (#1 above) but are anticipated to enroll for the upcoming school year. Categorize these students as follows:
 - a. Other, out of state school (if applicable) total number of future students coming from another state
 - b. Other, private school in state (if applicable) total number of students from a private schools in state
 - c. Other, home schools in state (if applicable) total number of students from an instate home school
 - d. New students total number of students <u>not</u> included above. Include Kindergarten students, if applicable, in the count of the LEA in which the student resides.

Section I. Prepare documents for student breakdown - countinued

Using **The Initial ADM** entered in Section 2, prepare the student breakdown (see examples below)

CS	ase II. Final Verification: Initial ADM	School Year	· 2016-2017
	tion 1: Average Daily Membership (ADM)		
	2016-2017 ADM per Charter Application: 2015-2016 1st Month ADM: 682 20% of the 1st Month ADM: 136 2016-2017 ADM Maximum Growth:	(1)	
2010	6-2017 Phase I. ADM Projection Initial Submission: NCDPI Budgeted ADM: 784 2016-2017 Maximum Allowed for Initial ADM: 878		highest among (1) Charter Application, (2) Maximum Growth, or (3) State Board if applicable.
Sect	tion 2: The Initial ADM This section of		
The The How	Initial ADM that the school provides below will be the A funded ADM may be lower based on the actual 1st mor	at is used for the f M in school year .	first installment of the annual allotment.
Т		ols, etc. from	f students anticipated to enroll. Identify the LEA or which students will come from. See breakdown

Section I. Prepare documents for student breakdown - countinued

Continue to follow the instructions displayed on the screen.

Once completed, your screen should look similar to the one below - displaing the LEAs your students are coming from.

Section 3: Initial ADM Detail

Fiscal Year	Your CS#	Name of Previously Attended LEA/CS	Initial ADM Detail	<u>Update</u> <u>Person</u>	<u>Update</u> <u>Date</u>
2016-2017	XXX	LEA#010 Alamance-Burlington	125		
2016-2017	XXX	CS #01B River Mill Academy	691		
2016-2017	XXX	LEA#320 Durham Public	3		
2016-2017	XXX	LEA#410 Guilford County	7		
2016-2017	XXX	LEA#680 Orange County	10		
2016-2017	XXX	LEA#730 Person County	2		
			838		

The total number in the Section 3: Initial ADM Detail must equal the number entered in Section 2: The Initial ADM

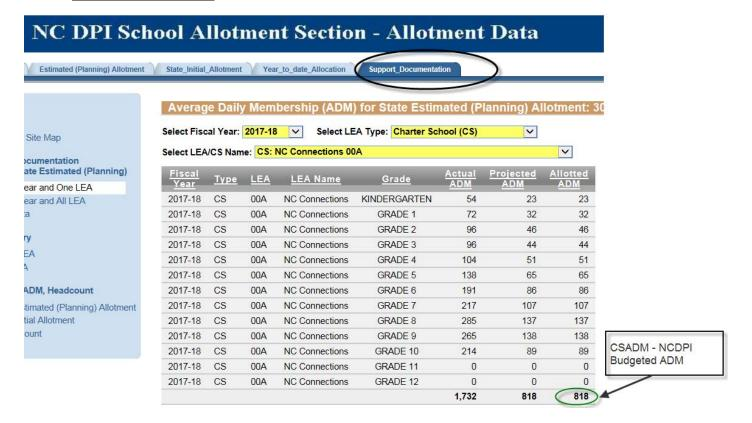
^{**} An error message will display if Section 3 and Section 2: Initial ADM do not match. Please follow instructions to correct the Initial ADM to match . **

References:

1. Average Daily Membership (ADM) for State Estimated (Planning) Allotment (NCDPI Budgeted ADM)

FBS > Allotments > Public Site for Allotment Data http://apps.schools.nc.gov/publicschoolsallotmentdata
Select "Support Documentation" tab

Example - screen shot



References – continued

2. Estimated Average Daily Membership for Charter Schools - Potential transfer of students from LEAs 2018-19

FBS > What's New > Estimated Average Daily Membership for Charter Schools http://www.ncpublicschools.org/fbs/accounting/data/

Scroll down to heading "Average Daily Membership (ADM)"

Then look for "Estimated Average Daily Member for Charter Schools"

Example

Α	В	С	D	Е	F	G	Н	I
LEA	LEA Name	2016-17 1st Month ADM	2017-18 ADM Maximum Growth	Initial Max Funded ADM	Budgeted ADM	Potential Transfer from LEAs	New Charter School opening 7/1/2017	SBE approved growth greater than 20%
00A	North Carolina Connections Academy	1,732	2,078	2,078	818	1,260		
00B	NC Virtual Academy	1,643	1,972	2,160	672	1,488		
01B	River Mill Academy	786	943	835	835	0		
01C	Clover Garden	657	788	655	655	0		
01D	The Hawbridge School	315	378	335	335	0		
06A	Grandfather Academy	19	23	23	23	0		
06B	Marjorie Williams Academy	111	133	133	133	0		
07A	Washington Montessori Public Charte	391	469	469	469	0		

References - continued

3. Charter School State Formula - Program Report Code (PRC) 036, State funding to charter schools based on the students attending the school.

Allotment Policy Manual FY 2017-2018 and Special Provisions http://www.ncpublicschools.org/docs/fbs/allotments/general/newpolicies17-18.pdf

4. GENERAL ASSEMBLY OF NORTH CAROLINA, SESSION 2017, SESSION LAW 2017-173, HOUSE BILL 800 AN ACT to make various changes to the laws affecting charter schools